





- SYMPHONIQUE VITAMIN A INFUSION (75 MINUTES)
- -METAMORPHOSE CDP (90 MINUTES)
- 1. CLINICAL METAMORPHOSE: TARGETS RETINOL USERS
- 2. ADVANCED METAMORPHOSE: TARGETS NON RETINOL USERS
- 3. DE-PIGMENTATION: TARGETS HYPERPIGMENTATION

TARGET TREATMENTS

- CLINICAL DE-PIGMENTATION LUNCHTIME PEEL (45 MINUTES)
- DENSITY REPAIR ANTI-AGING (60 MINUTES)
- NORDIC NATURAL SUPERFRUIT TREATMENT (60 MINUTES)
- NORDIC TEEN TREATMENT (60 MINUTES)
- MEDICAL NIACIN LASER PREP TREATMENT (90 MINUTES)

MASCULINITY TREATMENTS

- MALE DERMATOLOGY - MASCULINITY SKIN REPAIR TREATMENT (60 MINUTES)

MASCULINITY ON - THE GO TREATMENTS

- THE DENZYL DYNO TUNE UP (20 MINUTES)
- THE BOND MAINTENANCE TUNE UP (10 MINUTES)

ANTI - THINNING HAIR TREATMENTS

- ANTI THINNING MICRONEEDLING HAIR TREATMENT (30 MINUTES)
- ANTI THINNING VITAMIN A POWERSHOT TREATMENT (30 MINUTES)

CONTENTS BEAUTÉ PACIFIQUE AESTHETIC TREATMENTS











SYMPHONIQUE VITAMIN A INFUSION (75 MINUTES)

What to expect

Ignite the senses! Experience this unique signature treatment that combines ancient therapeutic methods with the latest anti-aging Vitamin based skin science.

Your treatment journey

This treatment will take you on a journey incorporating medically proven remedies from the ancients with the scientifically proven ingredient breakthroughs of the future.

The infusion facial enhancement treatment includes Vibrational Sound Therapy to bring about equilibrium, re-alignment and deep relaxation clinically proven by the University of California. The treatment includes a cleanse, tone, steam exfoliation followed with the application of 3 different clay forms in the triple clay methyl mask. While the clays absorb pollution and impurities from the skin, you will enjoy a full arm clinical exfoliation and massage, infusing Chilean Grape Seed Oil into the skin.

This treatment is completed with the infusion of six rejuvenating Vitamin A variants through the new internationally renowned and patented Symphonique Eye Zone Therapy Gel, Hyaluronic Serum and Anti-Aging creme. Watch your skin completely change within 15 minutes.







SYMPHONIQUE - VITAMIN A INFUSION FACIAL PROCEDURE (75 MINUTES)

ROUTINE	PRODUCT	QUANTITY	TIME	ACTION
VST	Singing Bowls		10min	Halo cleanse x3. Strike bowl away from head and carry sound from ear to ear. Place the singing bowl in left hand and strike x3. Allow to "playout". Place the singing bowl in right hand and strike x3. Allow to "playout". Place bowl onto heart/solar plexus and strike the bowl x3.
Cleanse	Waterproof Eye Makeup Remover	2ml	1min	Apply on round cotton wool and cover eyes. Use gentle downward and zig zag movements to cleanse one eye at a time. Sweep cotton wool under eyes to remove any make up.
Cleanse	Cleansing Milk Dry Skin	5ml	5min	Apply into hands and sweep over the face, neck and decollete. Work in small circles and stroking movements. Remove with luke warm compress/sponges.
Tone	Enriched Toner Dry skin	3ml	1min	Apply over area to be treated.
Exfoliate	Gentle Facial Exfoliator	5ml	15min	Apply on face, neck and decolette in palm press motion, work in with gentle circular motion on skin. Can apply steamer. Remove with luke warm compress/sponges.
Mask	Deep Pore Cleansing Mask	5ml	10min	Apply thin layer onto face and neck using a mask brush. Remove using steamer and hot compresses or sponges.
Arm Treatment	Clinical Exfoliator	5ml	10min	Apply and work vigorously into arms and hands concentrating on drier areas. Do one arm and then the other arm. Remove with hot compresses and dry arm and hands.
	Paradoxe Body Oil	3ml	5min	Apply onto arm and hands and massage into skin using long lymphatic drainage stroke movements.
Tone	Enriched Toner Dry skin	3ml	1min	Apply over area to be treated.
Eyes	Symphonique Eye Zone Therapy Gel	0.2ml	1min	Using ring finger gentle apply around the eye until all product is absorbed.
Serum	Symphonique Hyaluronic Serum	0.5ml	5min	Allow 4 drops to drop onto forehead, cheeks and chin areas. Use pressure points to massage into skin until product is absorbed.
Moisturise	Symphonique Night Crème	1ml	1min	Apply on face, neck and decollete in effleurage strokes.
Sun Protection	Stay Beautiful SPF 30	0.5ml	1min	Apply on face, neck and decolette in palm press motion.
VST	Singing Bowls		4min	Halo cleanse x3.

(Serve Rooibos Tea or Rooibos Ice Tea) - 5 MINUTES





What to expect

Transform your skin's future without any down time! This clinical treatment includes **Microneedling** to stimulate lasting, lifting results with clinically proven collagen induction and dermal density repair.

Your treatment journey

Choose from one of 3 treatments:

- 1. Clinical Metamorphose: Targets Beauté Pacifique high dosage retinol users.
- 2. Advanced Metamorphose: Targets non Beauté Pacifique retinol users.
- 3. De-Pigmentation: Targets hyperpigmentation.

This aesthetic treatment includes a cleanse, tone, clinical exfoliation, Vitamin E infused microneedling, Vitamin A and Hydrolysed Collagen mask and a relaxing shoulder massage. The treatment is completed with two variants of Vitamin A and E booster products for the face and eye areas which leave a lasting moisture boost in your skin.





METAMORPHOSE CLINICAL DERMAL REPROGRAMMING FACIAL PROCEDURE (90 MINUTES)

Crème Metamorphique

1ml

1min

ROUTINE	PRODUCT	QUANTITY	TIME	ACTION
Cleanse	Waterproof Eye Makeup Remover	2ml	1min	Apply on round cotton wool and cover eyes. Use gentle downward and zig zag movements to cleanse one eye at a time. Sweep cotton wool under eyes to remove any make up.
Cleanse	Cleansing Milk Dry Skin	3ml	3min	Apply into hands and sweep over the face, neck and decollete. Work in small circles and stroking movements. Remove with luke warm compress/sponges.
Cleanse	Foam Cleanser	3ml	3min	Lather in hands with a few drops of water. Apply to face, neck and decolette and work in circular motions. Apply water to keep emulsifying cleanser. Remove with luke warm compress/sponges.
Tone	Enriched Toner All skin Enriched Toner Dry skin	3ml	1min	Apply over area to be treated.
Exfoliate	Clinical Exfoliator	5ml	Clinical 20 min	Apply exfoliator with hands onto face, neck and decolette. Work into the skin until product turns slightly oily and has melted into the skin. Can leave on skin to allow acids to further dissolve keratinised cell build up. Remove with warm compresses or sponges until all granules have been removed. Brush off any granules with the Beauté Pacifique Cleansing Brush.
			Advanced 10 min	Apply exfoliator with hands into face, neck and decolette. Do not mechanically scrub. Remove with warm compresses or sponges until all granules have been removed. Brush off any granules with the Beauté Pacifique Cleansing Brush.
Microneedling	Submersive Serum Paradox	1ml	20min	Follow settings as set out by manufacturer. Perform Microneedling sequence according to clients needs. CLINICAL treatment - 0.5mm Needle Depth
	Tyrostase (Alternative)	2ml	20min	ADVANCED treatment - 0.2mm Needle Depth OR Dermaplaning OR appropriate machinery DEPIGMENTATION treatment - 0.2mm - 0.5mm Needle Depth
Massage	X-Tra Dry Skin Fix	5ml	10min	Pressure point massage to be performed to soothe skin. Can apply Xrtra Dry Skin Fix if not enough Serum left on skin.
Mask	Instant Hydrating Mask	5ml	10min	Apply thin layer onto face and neck using a mask brush.
Tone	Enriched Toner Dry skin	5ml	10min	Apply over area to be treated.
Eyes	Vitamin A Eye Crème	3ml	1min	Using ring finger gentle apply around the eye until all product is absorbed.
Moisturise Clinical	Clinical Super3 Booster	0,2ml	1min	Apply on face, neck and decollete in effleurage strokes.
Moisturise Advanced	Moisturizing Day Cream Skins	1ml	1min	Apply on face, neck and decollete in effleurage strokes.
Moisturise Depigmentation	Tyrostase Treatment Serum	1ml	1min	Apply on face, neck and decollete in effleurage strokes.



Apply on face, neck and decollete in effleurage strokes.



CLINICAL DE-PIGMENTATION LUNCHTIME PEEL (45 MINUTES)

What to expect

Beauté Pacifique Medical Laboratories proudly release Medical Aesthetic In-Clinic No-Downtime Peel Treatment for Pigmentation. Enjoy Beauté Pacifique's Clinical De-Pigmentation Peel during your daily break.

Your treatment journey

This treatment includes a deep cleanse and tone followed by the application of the Medical Exfoliation system. Glycolic, Salicylic and Azelaic acids gently and effectively illuminate and smooth the skin's surface, resulting in a rosy, instant glow, without the downtime.

The peel is followed by the application of a Vitamin A & C Melanin Inhibitor Serum which is masked over with an intense Vitamin A, E, Sodium Hyaluronate and Collagen Hydration Mask. Licorice Root and Rooibos Extracts are well known wound healing and anti-oxidant extracts, helping to reduce irritations within the skin and providing instant comfort to sensitive skin. It enables the skin to accept high dosage active ingredients without side effects, allowing fast acting ingredients to be tolerated even by sensitive skin types. Rich anti-oxidants including Aspalathin are natural plant based medicinal ingredients that care for dry and irritated skin. These ingredients are slowly infused into the skin.

Enjoy a relaxing neck and shoulder massage while your skin absorbs, and instantly responds to the clinical actives. The treatment is completed with the application of Tyrostase Pigment Inhibitor, Creme Metamorphique and Stay Beautiful SPF 30.







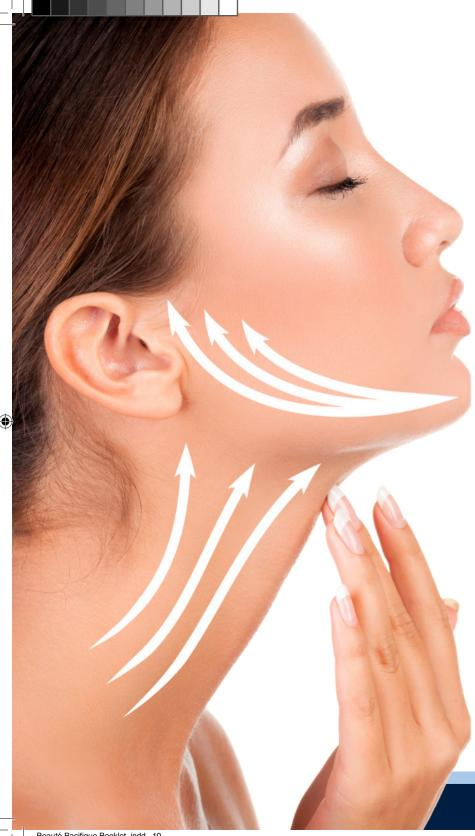
CLINICAL DE-PIGMENTATION LUNCHTIME PEEL FACIAL PROCEDURE (45 MINUTES)

ROUTINE	PRODUCT	QUANTITY	TIME	ACTION
Cleanse	Waterproof Eye Makeup Remover	2ml	2min	Apply on round cotton wool and cover eyes. Use gentle downward and zig zag movements to cleanse one eye at a time. Sweep cotton wool under eyes to remove any make up.
Cleanse	Foam Cleanser	3ml	3min	Lather in hands with a few drops of water. Apply to face, neck and decolette wand work in circular motions. Apply water to keep emulsifying cleanser. Remove with luke warm compress/sponges.
Tone	Enriched Toner Dry skin	3ml	1min	Apply over area to be treated.
Exfoliation	Clinical Exfoliator	5ml	20min	Apply exfoliator with hands into face, neck and decolette. Work into the skin until product turns slightly oily and has melted into the skin. Can leave on skin to allow acids to further dissolve keratinised cell build up. Remove with warm compresses or sponges until all granules have been removed. Brush off any granules with the Beauté Pacifique Cleansing Brush.
Mask	Tyrostase	2ml	2min	Apply thin layer onto clean, dry skin using a pressing motion.
	Instant Hydrating Mask	5ml	10min	Apply thin layer over Tyrostase onto face and neck using a mask brush.
Massage	X-Tra Dry Skin Fix	5ml		Perform a relaxing decolette, neck and shoulder massage while mask is being absorbed.
Tone	Enriched Toner Dry Skin	3ml	1min	Apply over area to be treated.
Eyes	Vit A Anti Wrinkle Créme	0,2ml	1min	Using ring finger gentle apply around the eye until all product is absorbed.
Serum	Tyrostase Treatment Serum	1ml	2min	Apply in cross hatch motion, make sure product is properly absorbed before proceeding to next step.
Moisturize	Crème Metamorphique	1ml	1min	Apply on face, neck and decollete in effleurage strokes.
Sun Protection	Stay Beautiful SPF 30	0,5ml	1min	Apply on face, neck and decolette in palm press motion.









DENSITY REPAIR ANTI-AGING (60 MINUTES)

What to expect

This advanced medical aesthetic treatment is designed to boost the deep dermis by stimulating new collagen and elastin with two forms of high dosage Vitamin A found in Crème Metamorphique.

This European Dermatology Published crème is a 'must have' for everybody who wishes to diminish and prevent the signs of aging.

Your treatment journey

This treatment includes a steam exfoliation, massage and a rejuvenating Vitamin A, E, Sodium Hyaluronate and Hydrolysed Collagen mask that will firm the skin, lock in moisture and leave a radiant, healthy glow.

The treatment is clinically enhanced with the infusion of two different forms of Vitamin A and Vitamin E facial and eye lifting booster products as well as a pigmentation inhibitor to provide an enhanced and lasting anti-aging result.





DENSITY REPAIR ANTI-AGING FACIAL PROCEDURE (60 MINUTES)

ROUTINE	PRODUCT	QUANTITY	TIME	ACTION
Cleanse	Waterproof Eye Makeup Remover	2ml	1min	Apply on round cotton wool and cover eyes. Use gentle downward and zig zag movements to cleanse one eye at a time. Sweep cotton wool under eyes to remove any make up.
Clearise	Cleansing Milk Dry Skin	3ml		Apply onto hands and sweep over the face, neck and decollete. Work in small circles and stroking movements. Remove with luke warm compress/sponges.
Tone	Enriched Toner Dry skin	3ml	1min	Apply over area to be treated.
Exfoliation	Gentle Facial Exfoliater	5ml	10min	Apply on face, neck and decolette in palm press motion, work in with gentle circular motion on skin. Can apply steamer. Remove with luke warm compress/sponges.
Massage	X-Tra Dry Skin Fix	5ml	15min	Blend creams together in equal amounts and apply to face, neck and decolette.
	Instant Hydrating Mask	5ml		Perform a slow massage with a variety of movements. Massage until skin has absorbed all product.
Mask	Instant Hydrating Mask	5ml	10min	Apply thin layer onto face and neck using a mask brush. Remove using steamer and hot compresses or sponges.
Tone	Enriched Toner Dry skin	3ml	1min	Apply over area to be treated.
Serum	Defy Damage Skin Repair	0,5ml	2min	Apply in cross hatch motion, make sure product is properly absorbed before proceeding to next step.
Eyes	Vitamin A Eye Cream	0,2ml	2min	Using ring finger gentle apply around the eye until all product is absorbed.
Moisturize	Crème Metamorphique	1ml	2min	Apply on face, neck and decollete in effleurage strokes.
Sun Protection	Stay Beautiful SPF 30	0,5ml	1min	Apply on face, neck and decolette in palm press motion.









NORDIC - NATURAL SUPERFRUIT - CLEAN DERMATOLOGY TREATMENT (60 MINUTES)

What to expect

Experience the power of nature with anti-oxidants, three different peptides and Lingonberry stem cell technology in this clean dermatology facial treatment. Experience the natural Superfruit Skin Enforcement Range that targets hydration, blemishes, fine lines, and pigmentation.

Your treatment journey

These mimetic peptides are highly active molecules, encapsulated in multi-layered capsule of liposomes, to protect against premature degradation and promote ingredient penetration. The combined effect of 41 active, natural ingredients on the skin correspond to:

- 1. More hyaluronic acid naturally formed, so skin retains water,
- 2. Normalization of skin pigmentation and
- 3. Enhanced levels of elasticity and firmness.

The treatment includes a cleanse, tone, steam exfoliation, triple clay methyl mask, and massage. This treatment is perfected with the application of Niacinamide, Sodium Hyaluronate and Vitamin E Superfruit Serum, Superfruit Crème and a refreshing Vitamin-Spritz of Superfruit Hydrating Skin Mist. This Nordic SUPERFRUIT Treatment is completed with the application of Vaccinium Vitis-Idaea Fruit Extract, a brand new ingredient derived from the stem cells of Lingonberries that fights UV sunlight damage before light-induced inflammatory damage occurs in the skin, improves moisture retention and amplifies the skin's collagen network preserving younger, beautiful skin. The treatment is concluded with Stay Beautiful SPF 30.





•

NORDIC - NATURAL SUPERFRUIT - CLEAN DERMATOLOGY FACIAL PROCEDURE (60 MINUTES)

ROUTINE	PRODUCT	QUANTITY	TIME	ACTION
Cleanse	Waterproof Eye Makeup Remover	2ml	1min	Apply on round cotton wool and cover eyes. Use gentle downward and zig zag movements to cleanse one eye at a time. Sweep cotton wool under eyes to remove any make up.
Cleanse	Foam Cleanser	3ml	5min	Lather in hands with a few drops water. Apply to face, neck and decolette and work in circular motions. Apply water to keep emulsifying cleanser. Remove with luke warm compress/sponges.
Tone	Enriched Toner All skin Enriched Toner Dry skin	3ml	1min	Apply over area to be treated.
Exfoliate	Gentle Facial Exfoliator	5ml	15min	Apply on face, neck and decolette in palm press motion, work in with gentle circular motion on skin. Can apply steamer. Remove with luke warm compress/sponges.
Massage	Submersive Serum Paradoxe	1ml	10min	Perform a slow massage using pressure points and lymphatic drainage stoke movements
Mask	Deep Pore Cleansing Mask	5ml	10min	Apply thin layer onto face and neck using a mask brush. Remove using steamer and hot compresses or sponges.
Tone	Enriched Toner All skin Enriched Toner Dry skin	3ml	1min	Apply over area to be treated.
Eyes	Puffy Eye Gel	0,2ml	1min	Using ring finger gentle apply around the eye until all product is absorbed.
Serum	Superfruit Serum	0,5ml	2min	Apply 2/3 drops and massage into skin until product is absorbed.
Moisturise	Superfruit Crème	1ml	1min	Apply on face, neck and decollete in effleurage strokes.
Sun Protection	Stay Beautiful SPF 30	0,5ml	1min	Apply on face, neck and decolette in palm press motion.
Finishing Mist	Superfruit Hydration Mist	1ml	1min	Standing behind head of client spritz toner over the face, neck and decolette.





NORDIC TEEN TREATMENT (60 MINUTES)

What to expect

Prolongs the skins youthfulness and targets impurities by introducing high levels of natural anti-microbials and anti-oxidants that protect skin cells while optimizing skin regeneration. This effective treatment boosts moisture levels as well as targets acne, blemishes and redness.

Your treatment journey

The infusion of 3 different peptides and natural extracts of EGCG obtained from Green Tea, provide a natural antiseptic function for targeted prevention of pimples and the formation of excessive oil in the sebaceous glands. Propolis Cera Water Extract is nature's own defense against microbial infections found in beehives where it protects the bees from diseases and fungal infections. Relax while you enjoy a caring cleanse, tone, gentle steam exfoliation, extractions, triple clay methyl mask and a calming massage. The treatment is enhanced with a rejuvenating Vitamin A, E, Sodium Hyaluronate and Hydrolysed Collagen mask.

This Nordic SUPERFRUIT Treatment is completed with the application of Vaccinium Vitis-Idaea Fruit Extract, a brand new ingredient derived from the stem cells of Lingonberries that fights UV sunlight damage before light-induced inflammatory damage occurs in the skin, improves moisture retention and amplifies the skin's collagen network preserving the skins youthfulness. The treatment is concluded with Stay Beautiful SPF 30.







NORDIC TEEN FACIAL PROCEDURE (60 MINUTES)

Sun Protection Stay Beautiful SPF 30

ROUTINE	PRODUCT	QUANTITY	TIME	ACTION
Cleanse	Waterproof Eye Makeup Remover	2ml	2min	Apply on round cotton wool and cover eyes. Use gentle downward and zig zag movements to cleanse one eye at a time. Sweep cotton wool under eyes to remove any make up.
Cleanse	Foam Cleanser	3ml	3min	Lather in hands with a few drops water. Apply to face, neck and decolette and work in circular motions. Apply water to keep emulsifying cleanser. Remove with luke warm compress/sponges.
Tone	Enriched Toner All skin	3ml	1min	Apply over area to be treated.
Exfoliation	Gentle Facial Exfoliater	5ml	10min	Apply on face, neck and decolette in palm press motion, work in with gentle circular motion on skin. Can apply steamer. Remove with luke warm compress/sponges.
Massage	X-Tra Dry Skin Fix	5ml	15min	Blend creams together in equal amounts and apply to face, neck and decolette. Perform a slow massage with a variety of movements.
	Instant Hydrating Mask	5ml		Massage until skin has absorbed all product.
Mask	Deep Pore Cleansing Mask	5ml	10min	Apply thin layer onto face and neck using a mask brush. Remove using steamer and hot compresses or sponges.
Tone	Enriched Toner All skin	3ml	1min	Apply over area to be treated.
Eyes	Puffy Eyes Gel	0,2ml	1min	Using ring finger gentle apply around the eye until all product is absorbed.
Moisturize	Superfruit Day Cream	1ml	1min	Apply on face, neck and decollete in effleurage strokes.
	Super3Booster (Acne Treat)	1ml	1min	Apply on face, neck and decolette in effleurage strokes.



Apply on face, neck and decolette in palm press motion.

0,5ml

1min







What to expect

CLINICAL Super3 Niacin Laser-Prep Creme is used as prep-treatment to non-ablative laser/IPL treatments. The creme dilates the blood vessels for better light energy absorption and enhanced production of collagen as stimulated by IPL/laser treatment.

Prep-treatment with Niacin Laser-Prep typically increases the collagen synthesis rate by 30 %. (Clinical Trial Prof. Peter Bjerring).

Your treatment journey

Massage Clinical Super 3 Niacin Laser-Prep creme thinly onto the target-area for 30-60 minutes before treatment with non-ablative, rejuvenating IPL or laser treatment.

Rinse off with water after the prep-treatment and before the IPL treatment.

It is essential to prepare and repair the skin's ceramide barrier at home using our 3 laser-essential Beauté Pacifique Medical products:

- 1. Tyrostase Brown Pigment Equalizer
- 2. Xtra Dry Skin Fix
- 3. Stay Beautiful SPF30





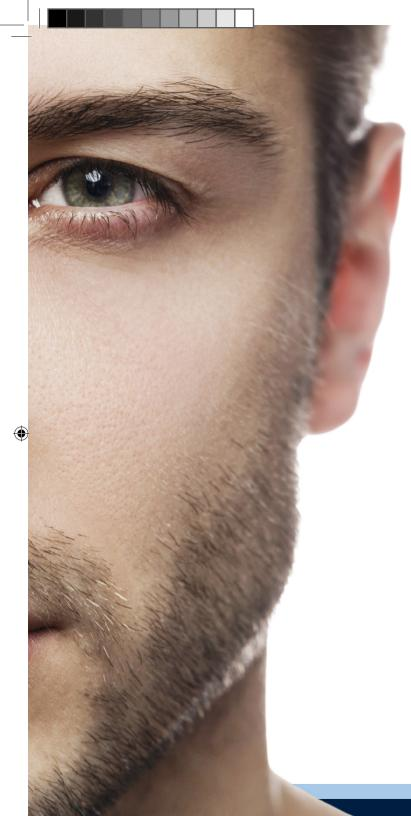
MEDICAL - NIACIN LASER PREP TREATMENT FACIAL PROCEDURE (60-90 MINUTES)

ROUTINE	PRODUCT	QUANTITY	TIME	ACTION
Cleanse	Waterproof Eye Makeup Remover	2ml	1min	Apply on round cotton wool and cover eyes. Use gentle downward and zig zag movements to cleanse one eye at a time. Sweep cotton wool under eyes to remove any make up.
Cleanse	Cleansing Milk Dry Skin	3ml	1min	Apply into hands and sweep over the face, neck and decollete. Work in small circles and stroking movements. Remove with luke warm compress/sponges.
Cleanse	Foam Cleanser	3ml	1min	Lather in hands with a few drops water. Apply to face, neck and decolette and work in circular motions. Apply water to keep emulsifying cleanser. Remove with luke warm compress/sponges.
Tone	Enriched Toner Dry skin	3ml	1min	Apply over area to be treated.
IPL Laser Prep	Clinical Super3 Niacin Laser-Prep Crème	5ml - 10ml	30-60min	Massage Clinical Super3 Niacin Laser-Prep crème thinly onto the target area for 30-60 minutes prior to treatment. Conduct a relaxing hand and arm or foot and leg massage while allowing the product to penetrate deeply into the skin. Remove any excess product with a hot compress. The patient will experience temporary skin reddening as an evidence of the active treatment procedure.
Laser				Follow settings as set out by manufacturer protocol
Moisturize	V Tue Day Claim Five	5ml	1min	Apply on face, neck and decollete in massage movements.
Sun Protection	X-Tra Dry Skin Fix Stay Beautiful SPF 30	0.5ml	1min	Apply on face, neck and decolette in palm press motion.
Barrier Prep	Cleansing Milk Dry Skins Skin Tonic Dry Skins Bio Dermabrasion Peeling Wipes Skin Hydrating Mask 2x a week Tyrostase Melanin Inhibitor Stay Beautiful SPF 30 Submersive Serum Paradoxe Crème Metamorphique/Paradoxe Night Cream/Super3 Booster	Cleanse Tone Exfoliate Mask Serum SPF Day Night		IPL AND LASER PRE AND POST CARE INSTRUCTIONS PRE- CARE Please shave 1 day prior your schedule appointment. 14 Days before treatment, NO SUN EXPOSURE, waxing, threading, sugaring, depilatory creams. Do not use self-tanning products in the 14 days preceding your treatment. Stop all HQ, Vit A, Retinoids and resurfacing products for 3 days prior to treatment. Please inform your therapist of any of the following: Sun exposure prior to each subsequent laser treatment. Any medications you are currently taken, as well as any new medications taken before each subsequent treatment. If you become pregnant during the course of your treatments or intend to. History of Herpes- a prophylaxis prescription can be arranged.
Barrier Repair	Cleansing Milk Dry Skins Skin Tonic Dry Skins Tyrostase Melanin Inhibitor Xtra Dry Skin Fix Stay Beautiful	Cleanse Tone Serum Day and Night SPF		Sunlight must be avoided in the 14 days following a treatment - even when indoors Avoid exercise for 24 hours post procedure Avoid heat - sauna, steam, long hot showers, sitting too close to heaters etc Avoid exfoliating, scrubbing, harsh cleansing (for at least a week after the treatment) No rubbing, excessive touching, picking or scratching the treated area Light make up can be worn the day after treatment, 24 hours after. All Vit A and any other active products can be started or re-introduced 3 - 5 days after procedure CONTACT YOUR THERAPIST IMMEDIATELY IF YOU NOTE ANY OF THE FOLLOWING: Blistering Increased redness, swelling or pain/sensitivity Please do not try any home remedies or self-medicating for a reaction.

Beauté Pacifique Booklet .indd 17 2023/05/16 13:23







MALE DERMATOLOGY - MASCULINITY SKIN REPAIR TREATMENT (60 MINUTES)

What to expect

This advanced medical aesthetic treatment is designed specifically to address the unique challenges of male skin.

Your treatment journey

Kick start your skin's dermal rejuvenation with the infusion of 40 dermatologically active, skin repairing ingredients. This treatment cleans impurities and polishes the skin's surface. The bio-active mask treatment will deeply hydrate the skin dissolving dead skin cells, open clogged pores and prevent them from clogging again, leaving the skin looking younger, healthier and stronger with a matte finish.

This treatment is comprised of a cleanse, tone, bio-active mask exfoliation, rejuvenating triple clay mask, and relaxing deep tissue shoulder massage. The skin is perfected with the application of a puffy eye gel treatment that repairs aged and sun damaged skin and aids in recreating firming collagen fibre structures at the same level as found in young skin.

The specialized anti-aging serum infuses 2 different forms of Vitamin A, E, Hydolysed Collagen and Hyaluronic Acid into the skin in this unique, male-specific aesthetic repair treatment.



•

MALE DERMATOLOGY - MASCULINITY SKIN REPAIR FACIAL PROCEDURE (60 MINUTES)

ROUTINE	PRODUCT	QUANTITY	<u>TIME</u>	ACTION
Cleanse	Masculinity Cleansing Foam	3ml	1min	Lather in hands with a few drops water. Apply to face, neck and decolette and work in circular motions. Apply water to keep emulsifying cleanser. Remove with luke warm compress/sponges.
Tone	Enriched Toner All skin	3ml	1min	Apply over area to be treated.
Exfoliate	Masculinity Double Action Scrub	5ml	10min	Apply to face and neck with hands and work into skin using circular motions. Allow to rest on the skin to have a peel affect.
Massage	X-Tra Dry Skin Fix	5ml	15min	Blend creams together in equal amounts and apply to face, neck and decolette.
	Instant Hydrating Mask	5ml		Perform a slow massage with a variety of movements. Massage until skin has absorbed all product.
Mask	Deep Pore Cleansing Mask	5ml	10min	Apply thin layer onto face and neck using a mask brush. Remove using steamer and hot compresses or sponges.
Tone	Enriched Toner All skin	3ml	1min	Apply over area to be treated.
Eyes	Puffy Eye Gel	0,2ml	1min	Using ring finger gentle apply around the eye until all product is absorbed.
Serum	Defy Damage Skin Repair Serum	0,5ml	1min	Apply on face, neck and decollete in effleurage strokes.
Moisturise	Masculinity Anti Age Crème	1ml	1min	Apply on face, neck and decollete in effleurage strokes.
Sun Protection	Stay Beautiful SPF 30	0,5ml	1min	Apply on face, neck and decolette in palm press motion.







MASCULINITY - ON THE GO TREATMENTS

THE DENZYL DYNO TUNE UP (20 MINUTES)

This EXPRESS medical grade treatment is designed specifically for male skin - on the go.

Jump start your skin's Dermal Rejuvenation Turbine with 2 forms of High Potency Vitamin A that penetrate deep into the skin in sufficient amounts to stimulate the synthesis of lost collagen fibre structures found in young skin.

This treatment punishes lines, repairs damage from aging and sun exposure and serves judgment on impurities. Power Boost the skin with a refreshing, deep cleanse, medical bio-exfoliation mask (dissolves dead skin cells, opens clogged pores and prevents them from clogging again), firming eye treatment and Vitamin A Anti-Age crème – introduces high dosage Vitamin A, locks down moisture, leaving the skin healthy, youthful, strong & matte.









THE BOND MAINTENANCE TUNE UP (10 MINUTES)

This EXPRESS medical grade treatment is designed specifically for masculine skin - on the go.

Masculinity is the executioner of impurities and keratinized skin cells. Power Boost the skin with a refreshing, deep cleanse, medical bio-exfoliation mask (dissolves dead skin cells, opens clogged pores and prevents them from clogging again) and Vitamin A Anti-Age crème – introduces high dosage Vitamin A, locks down moisture, leaving the skin healthy, youthful, strong & matte.





THE DENZYL DYNO TUNE UP FACIAL PROCEDURE (20 MINUTES)

ROUTINE	PRODUCT	QUANTITY	<u>TIME</u>	ACTION
Cleanse	Masculinity Cleansing Foam	3ml	2min	Lather in hands with a few drops water. Apply to face, neck and decolette and work in circular motions. Apply water to keep emulsifying cleanser. Remove with luke warm compress/sponges.
Exfoliate	Masculinity Double Action Scrub	5ml	15min	Apply to face and neck with hands and work into skin using circular motions. Perform a scalp massage while the exfoliating mask rests on the skin to have a peel affect.
Eyes	Puffy Eye Gel	0,2ml	1min	Remove with luke warm compress/sponges. Using ring finger gentle apply around the eye until all product is absorbed.
Moisturise	Masculinity Anti Age Crème	1ml	2min	Apply on face, neck and decollete in effleurage strokes.

THE BOND MAINTENANCE TUNE UP FACIAL PROCEDURE (10 MINUTES)

ROUTINE	PRODUCT	QUANTITY	<u>TIME</u>	ACTION
Cleanse	Masculinity Cleansing Foam	3ml	2min	Lather in hands with a few drops water. Apply to face, neck and decolette and work in circular motions. Apply water to keep emulsifying cleanser. Remove with luke warm compress/sponges.
Exfoliate	Masculinity Double Action Scrub	5ml	7min	Apply to face and neck with hands and work into skin using circular motions. Allow to rest on the skin to have a peel affect. Remove with luke warm compress/sponges.
Moisturise	Masculinity Anti Age Crème	1ml	1min	Apply on face, neck and decollete in effleurage strokes.

Beauté Pacifique Booklet .indd 21 2023/05/16 13:2





ANTI-THINNING MICRONEEDLING HAIR TREATMENT (30 MINUTES)

What to expect

Beauté Pacifique Medical takes hair loss seriously for men and women. Enhance the results of the clinically proven Rapid Hair Anti-Thinning Treatment Kit by incorporating in-clinic microneedling from your Aesthetic Professional.

Your treatment journey

This scalp microneedling treatment drives the Hexatein Complex 4 comprising Polypeptides, Biotin, Panthenol, Silk Amino Acids, Sweet Almond Extract and Niacinamide into the scalp where true rejuvenation happens.

RapidHair® hair volumising formula is a proven leave-in formulation that helps bind nutrients into hair and revive its youthful, voluminous appearance in just 60 days. RapidHair® Hair Volumising Formula delivers a breakthrough in deep conditioning, effective hair and scalp care for men and women.

In as few as 60 days, hair will appear fuller and thicker looking with newfound strength and body, effectively slowing down or reversing hair thinning. Hair grows faster, longer and the result is nourished, healthy hair. RapidHair® provides intensive strengthening and invigorating benefits to hair and scalp reviving the appearance of hairs vivacious volume and brilliant, youthful beauty.

The Result: Hair appears youthful, soft and brilliantly sheen, enhanced resilience and volume through effective anti-breakage ingredients.

*Scientifically Tested and Proven on 52 subjects over 60 days. 70% Experience Thicker, 72% Fuller looking Hair & 68% Experience Overall Improvement in Hair Density & Condition.

ANTI-THINNING MICRONEEDLING HAIR PROCEDURE (30 MINUTES)

ROUTINE	PRODUCT	QUANTIT	Y TIME	<u>ACTION</u>
Cleanse	Foam Cleanser	2ml	1min	If necessary gently cleanse the area to be treated.
Tone	Enriched Toner - Dry skin	3ml	1min	Apply with cotton wool/gauze and wipe over area to be treated.
Glide Medium Microneedling	RapidHair® Serum DEVICE	9ml	10-30min	Apply half a pump onto section and gently work into area. Allow enough serum to remain on area to provide enough slip. Shallow needling used from 0.2mm to 0.5mm. 10 pathways covered. Work systematically over each section until treatment is complete. Deeper needling up to 2mm. Anaesthetic cream to be applied and removed according to manufacturers guidelines.
Massage	RapidHair®	1ml	5min	Gentle pressure point massage over scalp.
Moisturize	Submersive Serum Paradoxe	1ml	1min	Apply to soothe treated area.





ANTI-THINNING VITAMIN POWERSHOT TREATMENT (30 MINUTES)

What to expect

Relax at the hair wash basin and enjoy the gentle blend of Vitamin actives in Beauté Pacifique Medical's anti-thinning hair care range. Specially formulated for the most sensitive of scalps and dermatological care for hair loss conditions.

Your treatment journey

This treatment includes a natural Vitamin B and E Boost in Volumising Shampoo to gently cleanse and remove impurities. Application of Performance Conditioner and Macadamia Nut oil rich Hair Mask. The treatment is completed with the application of RapidHair®Hexatein 4 hair growth serum at the roots.

This clinically proven serum drives the Hexatein Complex 4 into the hair shaft comprising of Polypeptides, Biotin, Panthenol, Silk Amino Acids, Sweet Almond Extract and Niacinamide before proceeding on to your professional cut and style.



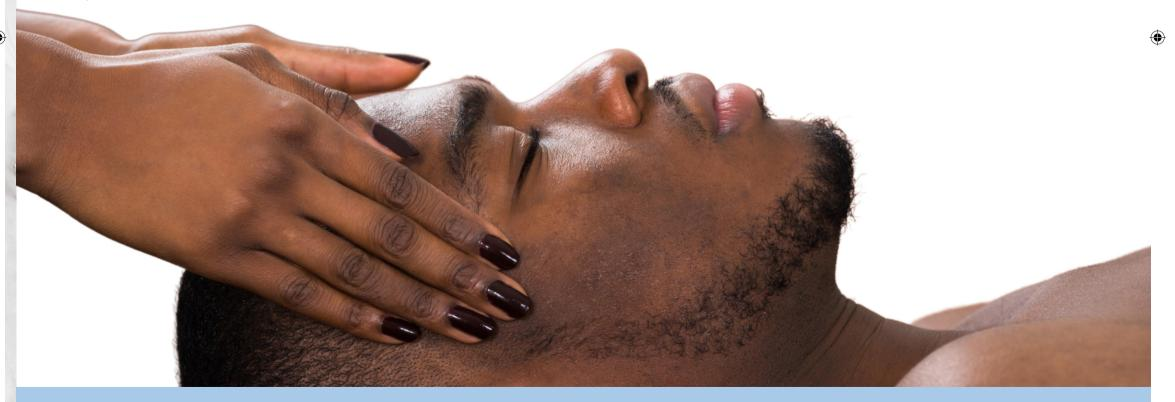




ANTI-THINNING VITAMIN POWERSHOT PROCEDURE (30 MINUTES)

ROUTINE	PRODUCT	QUANTITY	TIME	ACTION
Cleanse	Volumising Shampoo	5ml	5min	Hair and scalp cleanse with brisk movements.
Condition	Extended Performance Conditioner	3ml	5min	Apply from middle to ends of hair. Work into hair and comb through. Rinse and towel dry
Mask	Hydrating Hair Mask	5ml	10min	Apply from middle to ends of hair. Work into hair and comb through. Optional: Wrap hair in a hot towel.
Treat	RapidHair®SERUM	3 Pumps 3ml	10min	Section the hair into 3 sections. Apply one pump to a section and massage in circular movements into the scalp. Continue this application technique to other sections. Leave for 5 minutes and DO NOT RINSE.

Style Cut and style as desired.





BEAUTÉ PACIFIQUE OPENING AND CLOSING RITUALS

Performed at the START and at the END of every treatment.

- 1. Stand at the head of the plinth.
- 2. Place both hands on client's shoulders.
- 3. Simultaneously press and release 5 times.
- 4. Alternate press and release rocking motion 5 times.
- 5. Slowly walk down one side of the body using your hands to do a "Bear Walk" down the arm and the leg until you reach the feet. Avoid the elbow and kneecap. Ensure bear walk is SLOW and FIRM pressure INTO the bed.
- 6. Place both hands on top of the feet.
- 7. Press down into a point position 5 times.
- 8. Place both hands under the feet.
- 9. Flex feet into an upwards position 5 times.
- 10. Place hands under ankles cupping the ankle gently.
- 11. Pull towards yourself stretching the legs 5 times.
- 12. Alternate leg stretches 5 times.
- 13. Rotate each ankle 5 times in a clockwise direction and an anticlockwise direction.
- 14. Slowly walk back up the other side of body using your hands to do a "Bear Walk" up the leg and then the arm. Avoiding the elbow and kneecap. Ensure bear walk is SLOW and FIRM pressure INTO the bed.
- 15. Once back at the shoulders, place both hands onto the shoulders and press simultaneously 5 times.
- 16. Place a few drops of peppermint oil into hands.
- 17. Cup hands over the nose area without touching the skin.







THE STORY OF **BEAUTÉ PACIFIQUE MEDICAL SKINCARE**

Medically Proven Skin Care - Beautiful Results

40 Years of medical heritage, cutting edge dermatological research and international pharmaceutical production experience has served us well, so active ingredients that achieve visibly effective results, and feel great on the skin, are what you'll come to love and expect from Beauté Pacifique Medical. Only the latest technology and most advanced medically approved ingredients will do.

Beauté Pacifique Medical Skin Care is the internationally recognised. clinically proven medical aesthetic face and body care range that aesthetic experts count on. Once you've tried Beauté Pacifique Medical Skin Care, you'll realise why it is the World Leader in Advanced Skin Diagnostics and Vitamin-Based Medical Aesthetics.

Pure effect and medical documentation are the two indispensable principles behind Beauté Pacifique Medical Skin Care. The published clinical EVIDENCE of improved skin and the MEASUREABLE effects post treatment with Beauté Pacifique products are what our discerning guests expect from us as medical professionals.

We're delighted you chose to visit our Medical Aesthetic centre. Please do reserve your complimentary DermaScan UltraSound analysis and skin care product trial today and know the medical truth about beautiful skin:

- Get the right advice and treatment plan (based on a medically objective diagnostic Ultrasound scan)
- Your aesthetician is able to see BENEATH the skins surface and pro vide the ultimate diagnosis and care regimens for your beautiful skin.
- All this at locally adapted prices.

Put our International Promise to the test -"Beautiful skin results... or your money Back"!





